GOOD YEAR BOOKS

Sample Pages

Sample pages from this product are provided for evaluation purposes. The entire product is available for purchase at www.socialstudies.com or www.goodyearbooks.com

To browse eBook titles, visit http://www.goodyearbooks.com/ebooks.html

To learn more about eBooks, visit our help page at http://www.goodyearbooks.com/ebookshelp.html

For questions, please e-mail access@goodyearbooks.com


Free E-mail Newsletter—Sign up Today!

To learn about new eBook and print titles, professional development resources, and catalogs in the mail, sign up for our monthly e-mail newsletter at http://www.goodyearbooks.com/newsletter/

For more information:

10200 Jefferson Blvd., Box 802, Culver City, CA 90232 Call: 800-421-4246 • Fax: 800-944-5432 (U.S. and Canada) Call: 310-839-2436 • Fax: 310-839-2249 (International)

Copyright notice: Copying of the book or its parts for resale is prohibited.



By Linda Ball and Laurel Brucker

Illustrated by Vickey Bolling





With thanks to the community of learners at Metcalf Laboratory School, whose support and enthusiasm continue to inspire us.

LB & LB

♥ GOOD YEAR BOOKS

are available for most basic curriculum subjects plus many enrichment areas. For more Good Year Books, contact your local bookseller or educational dealer. For a complete catalog with information about other Good Year Books, please write:

Good Year Books A Division of Social Studies School Service 10200 Jefferson Boulevard Culver City, CA 90232-0802 (800) 421-4246

Book Design by Lynne F. Grenier Text Copyright © 1998 Linda Ball and Laurel Brucker. Illustrations Copyright © 1998 Good Year Books. All Rights Reserved. Printed in the United States of America.

ISBN-13: 978-1-59647-035-4 ISBN-10: 0-673-36357-0

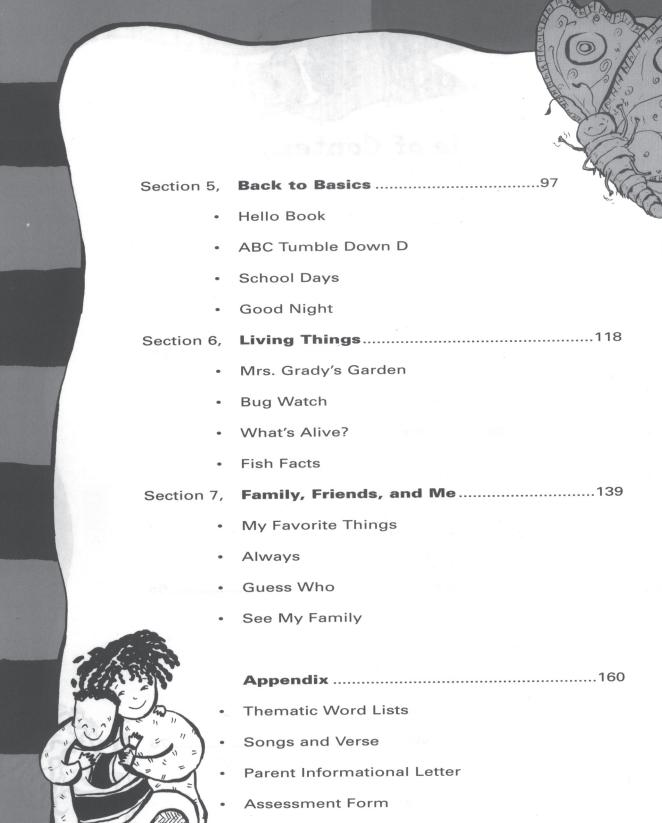
Only portions of this book intended for classroom use may be reproduced without permission in writing from the publisher.



Table of Contents

		Preface5
		How to Use This Book7
		Skills Organization Chart12
Section	1,	The Changing Seasons13
	•	Fall Leaves
	•	Hello, Winter
	•	Spring Things
	•	The Four Seasons
Section	2,	Colorful Colors34
	•	Blue Bird
	•	Mary Wore Her Red Dress
130	•	I See Colors
	•	The Dot Book
Section	3,	Counting on Math55
	•	Apple Count
) }	•	Buttons, Buttons
160	•	In My Home
	•	The Counting Way
Section	4,	How is the Weather?76
	•	Mr. Sun
	•	What Shall I Wear?
	•	When It Storms

Rain on the Green Grass





Skills Organization Chart



Written Expression
Rhyme
Creative Expression
Classifying
Repetition/Prediction
H igh - F r e q u e n c y
Words
Sound/Letter

Math Concepts

Color Words

Fall Leaves				•	•	•	•		•
Hello, Winter			•	•	•	•	•		
Spring Things			•	•	•	•	•		
The Four Seasons		•	•	•	•	•	•		
Blue Bird			•	•	•	•	•	•	•
Mary Wore Her Red Dress	•		•	•	•	•	•		•
I See Colors	•		•	•	•	•	•		•
The Dot Book		•	•		•	•	•	•	•
Apple Count		•		•		•	•	•	•
Buttons, Buttons	•	•	•	•	•	•	•	•	•
In My Home				•	•	•	•	•	
The Counting Way		•	•	•	•	•	•	•	•
Mr. Sun	•		•	•	•	•	•		
What Shall I Wear?	•		•	•	•	•	•		
When It Storms	•	•	•	•	•	•	•		
Rain on the Green Grass	•	•	•		•	•	•		
Hello Book	•				•	•	•		
ABC Tumble Down D	•	•	•		•	•	•		
School Days	•		•	•	•	•	•		
Good Night	•	•	•	•	•	•	•		
Mrs. Grady's Garden	•		•	•	•	•	•		
Bug Watch	•			•	•	•	•		
What's Alive?	•	•	•	•	•	•	•		
Fish Facts	•	•	•	•	•	•	•	•	
My Favorite Things		•	•	•	•	•	•		•
Always			•		•	•	•		
Guess Who	•	,	•	•	•	•	•		•
See My Family	•	•	•	•	•	•	•	•	

Look, Look! | Wrote a Book!

Section 1

Changing Seasons

Fall Leaves

Hello, Winter

Spring Things

The Four Seasons



Mullimin

Teacher's Notes for

Fall Leaves

Key Concept

Leaves change color in the fall.

Preparation

- 1. Gather theme-appropriate literature.
- 2. Prepare the chart or enlarged copy of the little book.
- 3. Duplicate the Fall thematic word list, p. 161.
- Optional preparation activity: Have the children gather fall leaves, directing them to find at least one leaf of each color—red, yellow, brown, and orange.
- 5. Write the text of the little book on a large chart or prepare an enlarged copy of the little book.

Using the Book

- 1. Read literature selections to the class.
- 2. Introduce the text of the little book to the class and give many opportunities for practice, emphasizing the color words *red*, *yellow*, *brown*, and *orange*.
- 3. Share a copy of *Fall Leaves* with the class and discuss how to complete the book, calling attention to the color words.
- 4. Have children complete their books. The books may be illustrated by using crayons or markers, using real leaves to do leaf rubbings of the appropriate color, or gluing real leaves to each page.
- Provide opportunities for the children to read their completed books to others and utilize the shareand-sign page.

Suggested Literature


Maestro, Betsy. Why Do Leaves Change Color? HarperCollins, 1994.

Ehlert, Lois. *Red Leaf, Yellow Leaf.* Harcourt Brace, 1991.









2. _____

3. <u>991 198 115 88VD 1 884</u>