
A Teacher's Guide



Written by Patricia A. Pierce

G is for Golden

Materials

Two paper plates Brass brad Ruler and markers Read *G* is for Golden and make a wheel of state facts and symbols.

Directions

1.) Draw 12 equal sections on one of the paper plates.

Example

- Label each section.See chart on following page.
- 3.) Draw and cut out one section on the other paper plate. Place this paper plate on top of the first paper plate.

Example

- 4.) Label the top plate with the heading California Facts and Symbols.
- 5.) Attach the paper plates together in the center with the brass brad.
- 6.) Turn the top plate to reveal each state fact or symbol!


California Wheel of Facts

On each section of the first paper plate, write and draw a fact/symbol of California. Refer to pages B, G, N, O, P, Q, R, and S of $\it G$ is for $\it Golden$.

Section Facts and Symbols

	_		
One	Nickname - The Golden State		
Two	Capital - Sacramento		
Three	Animal - Grizzly Bear		
Four	Fish - Golden Trout		
Five	Insect - Dog-face Butterfly		
Six	Fossil - Sabor-Tooth Cat		
Seven	Mineral - Gold		
Eight	Flower - Poppy		
Nine	Marine Animal - Gray Whale		
Ten	Bird - Valley Quail		
Eleven	Tree - Redwood		
Twelve	Colors - Blue and Gold		

Read page B of G is for Golden. Design your own California flag.



The Golden Dragon - "gum lung"

Use the detailed information from the word web and create your own paragraph about the Golden Dragon - "Gum Lung". Review page C of G is for Golden and visit the website $\underline{www.chineseparade.com}$ for additional information.



Explore California

With a partner, refer to G is G olden and explore California without leaving your seat! Label the following description with the California locations listed in the box.

1.	The lowest place in the Western Hemisphere
2.	California's first national park
3.	Site of the gold discovery in 1848
4.	Home of the Walk of Fame
5.	One of the world's largest finds of Ice Age fossils
6.	Home of the General Sherman Tree
7.	Site of an art and cultural center in Los Angeles
8.	A prison closed in 1963 - A National Park
9.	First mission in California founded in 1769

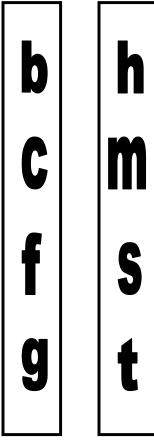
The Search For Gold!

Many people traveled to California to search for gold! Read pages E, F, and G of *G* is for Golden to learn more about California's golden history.

Cut out the word box and letter strips below. Carefully cut slits along the dotted line. Thread the letter strips through the slits and read the rhyming words.

Go on your own gold search and count the number of times the word "gold" is used on pages E, F, and G.

old





Role-Play

Pretend that you have just discovered gold! Role-play your reaction. Then you discover your gold is fool's gold. Role-play your reaction.


Top Ten List

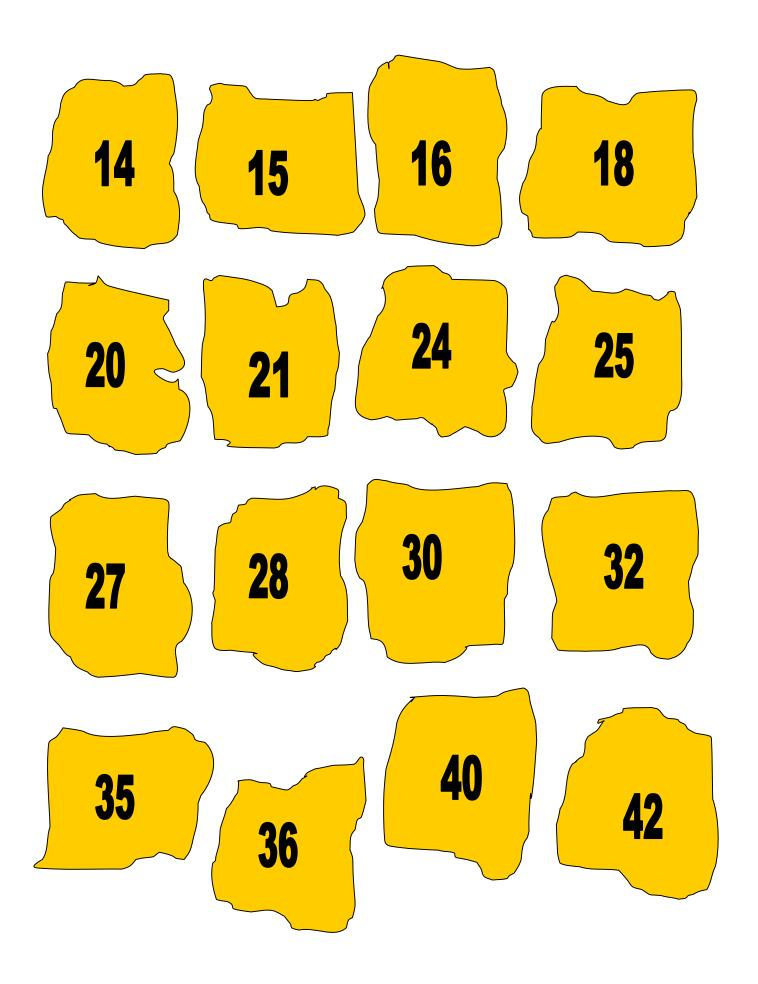
Pretend the year is 1848, and you have discovered a fortune in gold at Sutter's Mill. Write a top ten list of what you would do with your fortune.

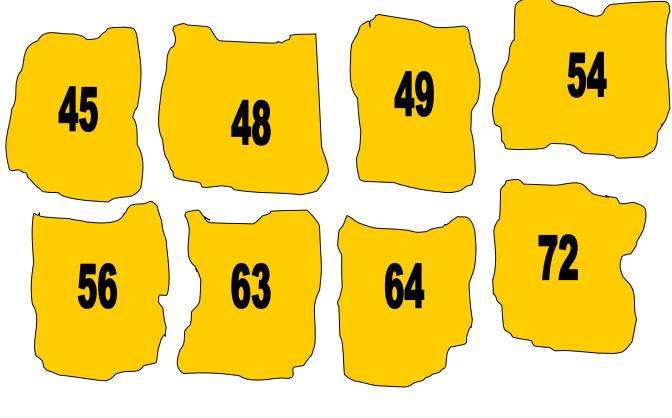
Multiplication Gold Mining

Dig and sift for multiplication facts! Cut out a set of gold nugget cards below for each student and place cards in aluminum pie tins. Using a deck of multiplication flash cards, call out a fact. Students figure out the product and search for the correct gold nugget card.

Examples: 3×9 Students search for the number 27 gold nugget card. 8×7 Students search for the number 56 gold nugget card.








81

Variations

Instruct students to find all the multiple gold nugget cards for a given number. Example: 3 - 3, 6, 9, 12, 15, 18, 21, 24, 27, 30.

Place students into groups of four or five and give each group a pie tin. Instruct students to remove ten gold nuggets of their choice. Using a deck of multiplication flash cards, call out a fact. If students have the gold nugget with the correct answer, they remove the card from the tin. The first group to remove all the cards wins!







HOLLYWOOD

Write the dialogue (the conversation)
for the following scene. Read page D of
G is for Golden for background information.

Scene - Imagine you have rescued the woman pioneer that
was stranded in Death Valley for 26 days.

Rescuer:

Woman:

Rescuer:

Woman:

Rescuer:

Woman:



Read the boxes below and make decisions for a movie about the California gold rush.

Read pages F and L of *G* is for Golden to help guide your decisions.

Location

Circle the best location to film the movie.

China Town Death Valley

Alcatraz Sierra Nevada Mountains

New York San Diego de Alcala

Sacramento La Brea Tar Pits

Props

Circle the props that could be used in the movie.

Shovels Baseballs

Bicycles Fishing nets

Flutes Fake gold nuggets

Soccer balls Picks

Fake diamonds "Gum Lung" Golden Dragon

Levi jeans Mission bells

Sacks California flag

Movie Title

Circle an attention grabbing movie title or write your own title.

The Forty-Niners Fortune

Gold Rush

Strike It Rich!

Broken Golden Dreams

River of Gold

Sutter's Mills Discovery

Levi's Pocket Full of Gold


A Week's Fortune

Lost Gold Seekers

Own Title:



Review *G* is for Golden and decide which 10 letters of the California alphabet you found to be the most important or interesting. Write or draw about your top ten letters in the filmstrip below.



California Word Scramble

Read the clues, then unscramble the California words.

1.	A famous prison CAALRTAZ	
2.	"Gum Lung" DENOGL DARNGO	
3.	The fox ZRORO	
4.	Dry lakebed in Death Valley DABWTARE	
5.	Entrance to San Francisco Bay DENOGL AGTE	
6.	California's first national park OYESMIET	
7.	World-wide peace organization UITNED TIONSNA	
8.	California's Capital ASRCMANETO	

Read pages K and O of G is for G olden. Compare sea otters and gray whales. List ways in which they are the same and ways in which they are different.

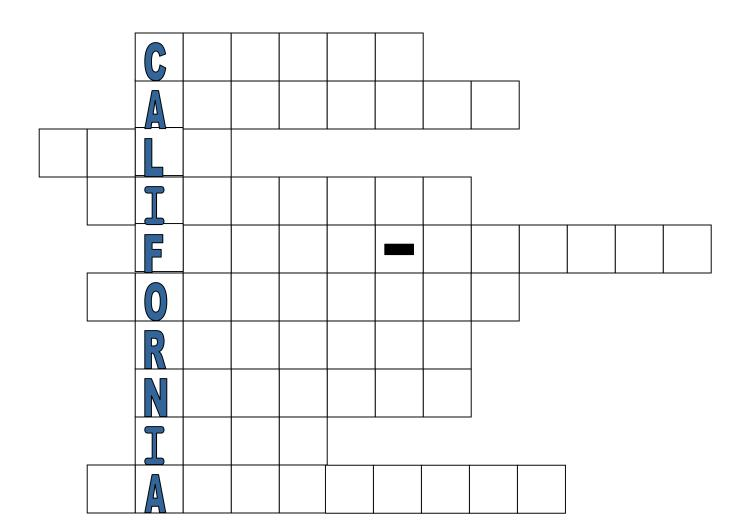
SEA OTTERS AND GRAY WHALES - WAYS THEY ARE THE SAME

SEA OTTERS AND GRAY WHALES - WAYS THEY ARE DIFFERENT

California Crossword

1	March	31	is	Cesar	Dav
⊥ .	riat CII	J_{\perp}	T 12	CCBar	Day

- 2. Island in San Francisco Bay
- 3. Giant seaweed
- 4. First European settlements in California
- 5. Gold seekers mostly young men
- 6. Home of the first talking picture movie
- 7. California's state tree
- 8. A world-wide organization to create peace United _
- 9. Last man of the Yahi tribe
- 10. A sculpture to honor immigrants to the United States



La Brea Tar Pits

The La Brea Tar Pits were deceiving water holes. The dangerous sticky tar was covered with rainwater, creating a trap that captured many Ice Age animals. Read page N of G is for G olden to learn more about the pits and try this experiment to discover the layering effect of liquids due to density.

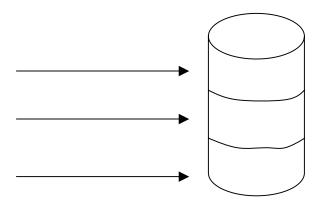
Materials

One clear plastic jar

- 1 cup water
- 1 cup syrup
- 1 cup vegetable oil

Directions

 When all three liquids (water, oil, syrup) are poured into the clear plastic jar they will not combine together, but layer one on top of each other. Predict the layers.



- 2. Pour each liquid into the clear plastic jar. Compare the results with your prediction.
- 3. Quickly stir the liquids. What happens?

The California Poppy

California's state flower is the poppy. To learn more about the poppy, read page P of G is for G olden.

Materials

One package of poppy, marigold and sunflower seeds for each group $\mbox{\sc Activity}$ sheet

Name						
Name						
POPPY	MARIGOLD SUNF	LOWER				
Before openin their seeds.	g each package, l	ist the flowers in ord	der by the size of			
Small	Medium	Large				
Open the pac necessary.	kages and check y	our listing. Change	the order if			
Draw and lab	Draw and label each type of seeds.					
Complete the chart using the information listed on the seed packages. Type - Is the flower a perennial or annual? Light - Does the flower need full sun, shade or part sun and shade? Days to Sprout - How many days until the flower germinates? Plant Height - How tall will the plant grow?						
	Poppy	Marigold	Sunflower			
Type						
Light						
Days To Sprout						
Plant Height						



Materials

1.5 oz box of raisins for each student Paper plate or napkin Raisin math activity sheet - below

Directions

- 1. Estimate the number of raisins in one box and record the estimation on the activity sheet.
- 2. Direct students to pour the raisins on the paper plate or napkin and group the raisins in sets of ten.
- 3. Count the number of raisins and record the results.
- 4. Compare estimation with the actual count.
- 5. Estimate the classroom total number of raisins.
- 6. On a chart or chalkboard, add the actual raisin count of each student. Compare with the estimations.

Name	Raisin Recording Sheet
<u>Individual</u>	Class
Estimation	Estimation
Actual Count	Actual Count
Difference	Difference

Plump Raisins

The process of dehydration - removing the water from the grapes - makes raisins.

Can you restore water to raisins? Try the following activity to find out.



15 raisins 5 grapes One glass of water Paper plate



Directions



- 1. Place 5 raisins and 5 grapes on a paper plate.
- 2. Place 10 raisins in the glass of water.
- 3. Observe the raisins in the water throughout the day.
- 4. Allow the raisins to sit in the water overnight.

DAY TWO

- 1. Compare the raisins in the water glass to the raisins and grapes on the paper plate.
- 2. What changes occurred in the size and shape of the raisins placed in the water?



Reconstitution is the process of restoring water to dried food. When the raisins are placed in water, the cells fill with water.

California Snack

Ingredients

1 pound seedless grapes
2 apples
1 cup raisins
One-half cup slivered almonds
One-half cup peanuts
1 head iceberg lettuce

Directions

- 1. Rinse and drain grapes and apples.
- 2. Pull grapes from stems.
- 3. Core and cube the apples. (This step will require adult supervision.)
- 4. In a bowl, mix grapes, apples, raisins, almonds and peanuts.
- 5. Remove, one at a time, the lettuce leaves from the head of iceberg lettuce.
- 6. Put one-fourth cup of the mixture on each lettuce leaf "cup".

Valley Quail

California's state bird is the valley quail. Learn interesting facts about the valley quail by reading page Q of $\it G$ is for Golden.

Read the sentences below. Make an X on the incorrect box.					
1.	Valley quail prefer to eat alone in a covey .				
2.	The covey is protected by a single bird called a sentinel sergeant .				
3.	Valley quail spend most of their time soaring above the mountains on the ground				
4.	The sentinel squawks when it finds food at the first sign of danger .				
5.	A covey walks in pairs in a single file line .				
6.	Finding a valley quail's nest is easy difficult .				

Four In A Row

Play $Four\ In\ A\ Row$ to increase student's knowledge about California facts. Cut out the following game boards, markers and cards. Make additional game boards by using the blank chart.

Call out a card and instruct students to cover the answer on the game board with a marker. The first student to cover four in a row wins. Vary by specifying 4 down, 4 across, or 4 diagonally for each game.

Game boards

Gold and Blue	Sabor Tooth Cat	Valley Quail	Redwood
Рорру	Gray Whale	Sacramento	Dog-face Butterfly
Golden State	Golden Trout	Grizzly Bear	Zorro
Cesar Chavez Day	California Republic	Gold	Yosemite

Рорру	Gold and Blue	Golden Trout	Sacramento
Cesar Chavez Day	Gold	California Republic	Yosemite
Zorro	Grizzly Bear	Gray Whale	Sabor Tooth Cat
Valley Quail	Dog-face Butterfly	Redwood	Golden State

Valley Quail	Gray Whale	Рорру	Cesar Chavez Day
Gold and Blue	Redwood	Sabor Tooth Cat	Golden State
California Republic	Sacramento	Grizzly Bear	Gold
Zorro	Yosemite	Golden Trout	Dog-face Butterfly

Sabor Tooth Cat	Yosemite	Cesar Chavez Day	Zorro
California Republic	Golden State	Grizzly Bear	Redwood
Dog-faced Butterfly	Valley Quail	Gold and Blue	Рорру
Gold	Gray Whale	Sacramento	Golden Trout

Create your own game board!

State Colors Gold and Blue	State Fossil Sabor Tooth Cat	
State Bird	State Tree	
Valley Quail	Redwood	
State Flower Poppy	State Marine Animal Gray Whale	
State Capital Sacramento	State Insect Dog-face butterfly	
State Nickname	State Mineral	
Golden State	Gold	
State Fish	State Animal	
Golden Trout	Grizzly Bear	
State Holiday	Legend	
Cesar Chavez Day	Zorro	
Words on the State Flag California Republic	California's First National Park Yosemite	

Game markers (Provide one set for each student)

Answer Page

Explore California

- 1. Death Valley
- 2. Yosemite
- 3. Sutter's Mill
- 4. Hollywood
- 5. La Brea Tar Pits
- 6. Sequoia National Park
- 7. Watts Tower
- 8. Alcatraz
- 9. San Diego de Alcala

California Word Scramble

- 1. Alcatraz
- 2. Golden Dragon
- 3. Zorro
- 4. Badwater
- 5. Golden Gate
- 6. Yosemite7. United Nations
- 8. Sacramento

California Crossword

- 1. Chavez
- 2. Alcatraz
- 3. Kelp
- 4. Missions
- 5. Forty-Niners
- 6. Hollywood
- 7. Redwood
- 8. Nations
- 9. Ishi 10. Watts Tower

Famous People

William Todd - Designed the California flag Cesar Chavez - Organized the first farm worker's union Ishi - Last member of the Yahi tribe John Steinbeck - Won the Nobel Prize for literature in 1962 Jacob Davis - Partner of Levi Strauss/ Levis Strauss & Company Philo T. Fransworth - Transmitted the first television picture John Muir - Naturalist / Yosemite National Park Simon Rodia - Created Watts Tower

Valley Quail

- In a covey
 Sentinel
- 3. On the ground
- 4. At the first sign of danger.
- 5. In a single file line.
- 6. Difficult